

## Universal stabilized power supplies

- For reliable power supply of electronic devices in industrial applications
- Current overload and short circuit protection
- LED state indications of power and short-circuit, (according to the type)
- Safety requirements according to ČSN 332000-4-41
- · Suited in polycarbonate enclosures
- High quality terminal box
- · Mounting on DIN rail 35 mm

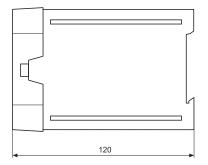


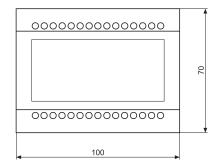
**Stabilized power supplies** are designed for reliable power supplying of sensors of non-electric values (level, flow rate, temperature, pressure) or as the sources for various circuits, indicators, converters, switch and control units etc. Power supplies fulfil the standards of electric safety and electromagnetic compatibility.

#### **VARIANTS OF UNITS**

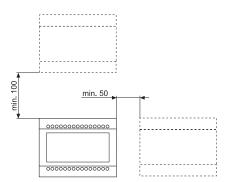
- SPSU-1200-20 (A) Universal stabilized power supply with load indication, output voltage 12V DC, maximum load 2A. Electronic protection against short circuit and current overload on the output side, thermal fuse. Optical state, overload indication (LED) and load indication (LED bargraph).
- SPSU-2400-18 (A) Universal stabilized power supply with load indication, output voltage 24V DC, maximum load 1.8A. Electronic protection against short circuit and current overload on the output side, thermal fuse. Optical state, overload indication (LED) and load indication (LED bargraph).
- PSU-2400-S Miniature stabilized power supply, output voltage 24V DC, maximum load 80mA. Electronic protection against short circuit on the output side. Optical state indication (LED).

#### SPSU-1200-20, SPSU-2400-18

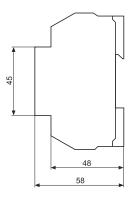


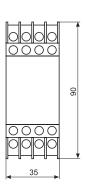


# Assembly space requirements of the SPSU series



#### PSU-1200-S, PSU-2400-S






## **TECHNICAL SPECIFICATIONS**

TECHNICAL SPECIFICATIONS						
		SPSU-1200-20	SPSU-2400-18	PSU-1200-S	PSU-2400-S	
Nominal supply voltage		230 V AC (±10%), 50 Hz				
Nominal power demand		60 VA		4 VA		
Output voltage		12 V DC	24 V DC	12 V DC	24 V DC	
Output voltage tolerance		± 2%	± 2%	± 10%	± 10%	
Output voltage ripple at I <sub>o</sub> = Max.		max. 100 mV		80 mV	40 mV	
Max. output current		2,0 A	1,8 A	160 mA	80 mA	
Output short circuit current		max. 2,5 A	max. 2,5 A	max. 300 mA	max. 200 mA	
Max. duration of output short-circuit		Unlimited				
Electric strength input – output		4 kV				
Ambient temperature		-20 +60 °C		-20 +50 °C		
Protection class of	Box Terminal	IP30 IP40 IP20		• •		
Material	Box Terminal	polycarbonate CuBe				
Conductor size		Recommended 0,5 1 mm² / max. 4 mm²				
Internal protection on 230V side by fuse		T 500 mA		T 500 mA		
Reversible thermal fuse		130°C		-		
Weight		1,15 kg		0,15 kg		

<sup>\*</sup> For one channel

SPSU-1200-20, SPSU-2400-18







PSU-2400-S



Terminal box No.	Series SPSU	Series PSU-N
1	positive pole (+)	negative pole (-)
2	positive pole (+)	negative pole (-)
3	positive pole (+)	negative pole (-)
4	positive pole (+)	negative pole (-)
5	positive pole (+)	positive pole (+)
6	positive pole (+)	positive pole (+)
7	positive pole (+)	positive pole (+)
8		positive pole (+)
9	negative pole (-)	230 V AC (L)
10	negative pole (-)	
11	negative pole (-)	
12	negative pole (-)	
13	negative pole (-)	230 V AC (N)
14	negative pole (-)	
15	negative pole (-)	
16	230 V AC (N)	
17	230 V AC (L)	

### **FUNCTION AND STATUS INDICATION**

LED indicators	Colour	For the type	LED Function
"OVEROLAD"	Red	SPSU series	Shines – Short circuit or overload on the output terminal  Dark – Correct function
"LOAD"	Yellow	SPSU series	Shines – Load indication on the output terminal (20, 40, 60, 80, 100%)  Dark – Load on the output terminal is lower than 20%
"POWER"	Green	All types	Shines – Device connected to supply voltage, correct function  Dark – Power loss or internal failure, short circuit on the output terminal or internal defect

#### SAFETY, PROTECTION AND COMPATIBILITY

All power supplies are equipped with protection against current overload and short circuit on the output terminal. Electrical equipment of protection class II.

Connection to the mains 230V only through a fuse or a circuit breaker

Safety requirements according to EN 61010-1.

Electromagnetic compatibility according to EN 55022 and EN 61000-4-2, -3, -4, -5, -6 -11.

#### PACKING, SHIPPING AND STORAGE

The device is supplied packaged in a cardboard box that protects it against mechanical damage.

When handling and during transport, it is necessary to prevent impacts and falls.

The electrical device must be stored in dry enclosed areas with humidity up to 85%, free of aggressive vapours at temperatures between -10°C and 50°C, and must be protected against the effects of weather.



Sensormatic srl - Via della Beverara 13 - 40131 Bologna - Italia Tel. +39 051 6353 511 - www.sensormatic.it

power-supplies-3.3



version 10/2020